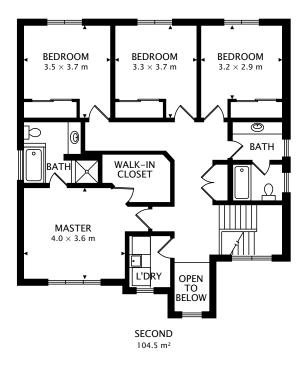
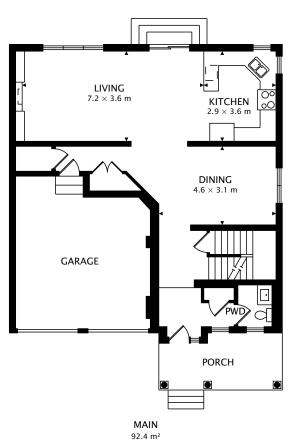
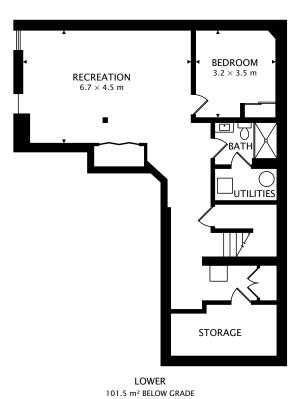
43 BARTSVIEW CIRCLE

PAGE 1 OF 1

WHITCHURCH-STOUFFVILLE, ONTARIO L4A 0P4







TOTAL 196.9 m² + 101.5 m² BELOW GRADE

0 4 m

CAPTURED ON: 30 JUL 2020

DIMENSIONS, AREAS, LAYOUTS AND DETAILS ARE APPROXIMATE AND SHOULD BE CONSIDERED ILLUSTRATIVE ONLY.